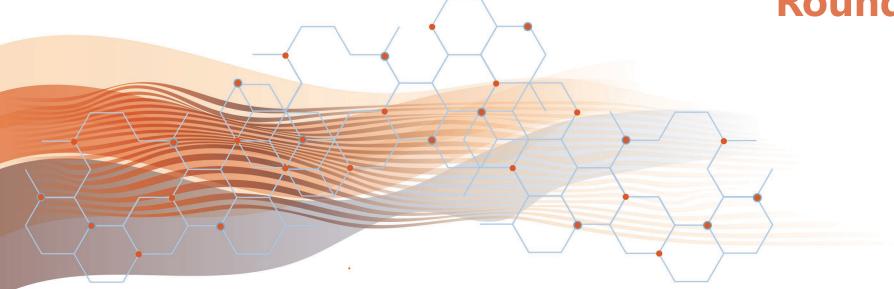
South Australian Chamber Of Mines & Energy

Mark Dayman President, SACOME

Roundtable for Energy Resources 2023



2021-22 Economic Contribution

SACOME

Total economic contribution by 15 SACOME member companies in 2021-22:



8.3% OF SOUTH AUSTRALIA'S GROSS STATE PRODUCT (GSP) OR \$1 IN EVERY \$12



42,832 FULL-TIME JOBS SUPPORTED BY THE SECTOR

\$431 MILLION IN STATE GOVERNMENT PAYMENTS

INCLUDING ROYALTIES, PAYROLL TAX, STAMP DUTY AND LAND TAX

\$14.7 MILLION IN COMMUNITY CONTRIBUTIONS

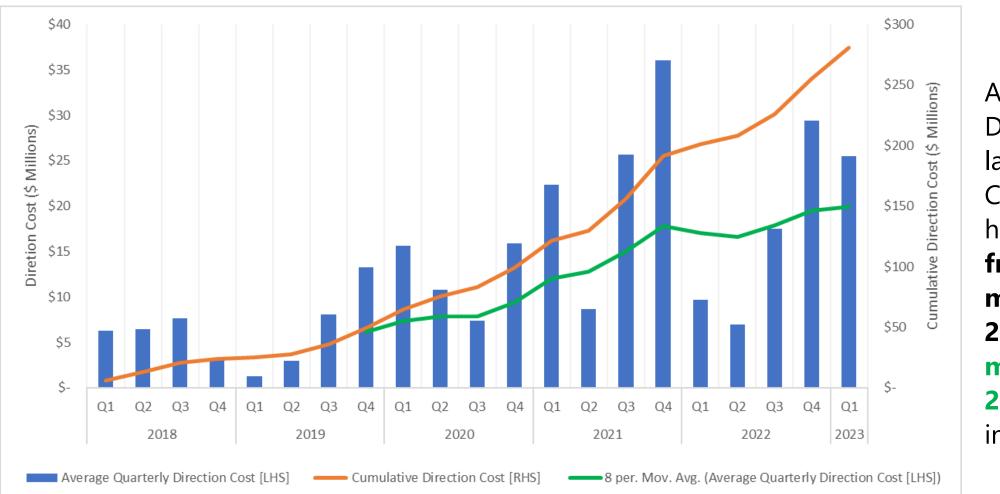
FUNDING HEALTH, EDUCATION, THE ARTS, SPORT, ENVIRONMENT, SOCIAL AND INDIGENOUS COMMUNITIES

SACOME

2021-22 Economic Contribution



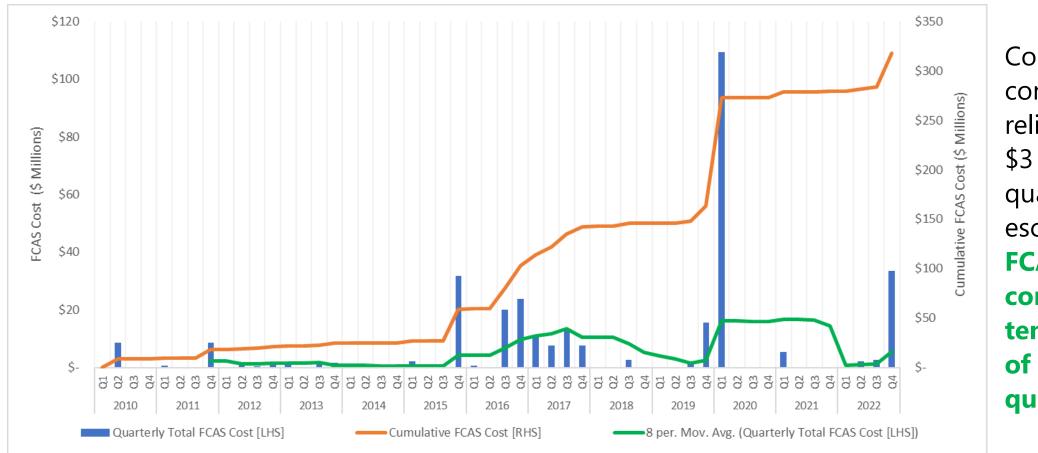
Disorderly Energy Transition



Average Quarterly Direction charges, largely borne by C&I customers, have increased from \$6.15 million in Q4 2019 to \$19.94 million in Q4 **2022**, a 224% increase.

SACOME

Disorderly Energy Transition



SACOME

Costs of frequency control in SA, once reliably \$1 million-\$3 million per quarter, are also escalating, with **FCAS costs now** commonly in the tens-of-millions of dollars per quarter.

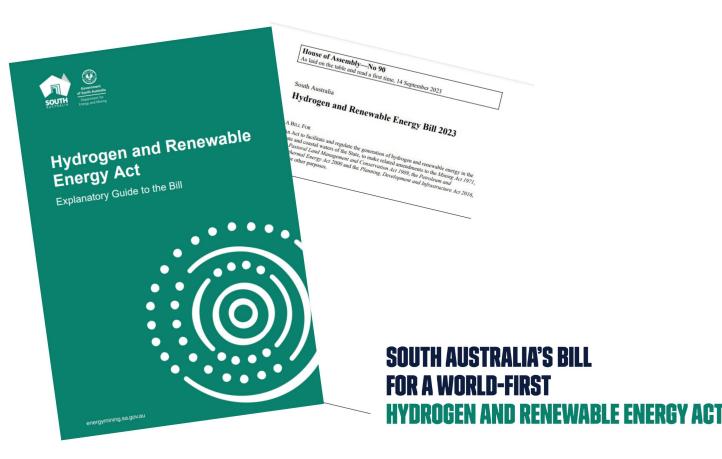
Decarbonisation





Regulation







Resources. But Not As You Know It.

SACOME



unearthyourfuture.com

Resourceful SA

SACOME



Resourceful SA

uranium

Australian

Chamber

Mines &

Energy

Government

of South Australia

Department of

Energy and Mining



Resourceful SA

SACOME



South Australian Chamber Of Mines & Energy

Thank you!

Connect with us: sacome.org.au



@resourcingSA



@Mining_EnergySA

f

@southaustralianchamberminesandenergy



South Australian Chamber of Mines & Energy